

UPLOAD YOUR ASN LOGO

Red/black dot entries:			

- 1	to	Valid	to

The original of this document was filled in by the Applicant and verified by the ASN in accordance with Appendix «K» to the International Sporting Code, for cars taking part in historic competitions. This certified copy of the original form remains the property of the FIA and, if replaced with a new form, must be returned to the issuing ASN which holds the original. During the whole event the car must conform to all the declarations of this HTP.

cm³ cm³

COLOUR PHOTOGRAPH OF THE CAR IN ITS PRESENT FORM Digital photograph of suitable resolution

16:9 - 1280x720px - 150dpi min.

3/4 front view of the right side of the complete car UPLOAD YOUR PICTURE

Each page of this form, as well as the edge of each photograph, must bear the stamp of the issuing ASN

We, the , have checked the information given on this form up to and including page 24 and confirm that to the best of our reasonable knowledge and belief as of today, the car complies with the period specification of the make and model represented.

Date:

Name and status of signatory:

FIA HTP vignette



COLOUR PHOTOGRAPH OF THE CAR IN ITS PRESENT FORM Digital photograph of suitable resolution

16:9 - 1280x720px - 150dpi min.

34 rear view of the left side of the complete car UPLOAD YOUR PICTURE

In case of homologated car only: if extensions of the original homologation form are used (in accordance with Appendix K), their numbers must be entered below:

In case of homologated cars bodywork may only be altered on Competition Grand Touring Cars (GTS) before Period G and on Competition Touring and GTS cars from Period G onwards according to Appendix J of the period. For the avoidance of any doubt there must be attached to this document evidence of Period Specification of changed bodywork according to Appendix K, over stamped by the issuing ASN as authorisation.

PERIOD IMAGE OF THE CLAIMED PERIOD SPECIFICATION

Digital photograph of suitable resolution

16:9 - 1280x720px - 150dpi min.

Mandatory, especially as it can authenticate the car livery. UPLOAD YOUR PICTURE

Period image. Event: Date of the Event:



1 – CHASSIS, SUSPENSION

1.1 CHASSIS FRAME

[a]	Is the car fitted with a chassis to the period specifications?
[b]	
[c]	Construction (girder, tubular, monocoque, etc.):
[d]	Materials:

1.2 FRONT SUSPENSION

[a]	Is the suspension as per the period specifications and dimensions?
[b]	
[c]	Type of suspension (rigid axle, wishbones, de Dion, etc.):
[d]	Type of spring (coil, leaf, torsion bar, etc.):
[e]	Type of dampers (friction, lever, telescopic, etc.):
[f]	Are the dampers adjustable?
[g]	
[h]	Material of the dampers:
[i1]	Is the geometry of suspension adjustable?
[i2]	Is the height of suspension adjustable?
[j]	
[k]	Is it fitted with an anti-roll bar?
[۱]	
[m]	Are sensors fitted?
[n]	



COLOUR PHOTOGRAPH OF THE FRONT SUSPENSION

Digital photograph of suitable resolution

16:9 - 1280x720px - 150dpi min.

Wheel removed; the braking system and suspension must be clearly visible In case of drum brakes the drum has to be removed and seen on the picture

UPLOAD YOUR PICTURE

COLOUR PHOTOGRAPH OF THE FRONT SUSPENSION

Digital photograph of suitable resolution

16:9 - 1280x720px - 150dpi min.

Behind the braking system in longitudinal axis of the car UPLOAD YOUR PICTURE



1.3 REAR SUSPENSION

[a]	Is the suspension as per the period specifications and dimensions?
[b]	
[c]	Type of suspension (rigid axle, wishbones, de Dion, etc.):
[d]	Type of spring (coil, leaf, torsion bar, etc.):
[e]	Type of dampers (friction, lever, telescopic, etc.):
[f]	Are the dampers adjustable?
[g]	
[h]	Material of the dampers:
[i1]	Is the geometry of suspension adjustable?
[i2]	Is the height of suspension adjustable?
[ن]	
[k]	Is it fitted with an anti-roll bar?
[1]	
[m]	Are sensors fitted?
[n]	



COLOUR PHOTOGRAPH OF THE REAR SUSPENSION

Digital photograph of suitable resolution

16:9 - 1280x720px - 150dpi min.

Wheel removed; the braking system and suspension must be clearly visible In case of drum brakes the drum has to be removed and seen on the picture UPLOAD YOUR PICTURE

COLOUR PHOTOGRAPH OF THE REAR SUSPENSION

Digital photograph of suitable resolution

16:9 - 1280x720px - 150dpi min.

Behind the braking system in longitudinal axis of the car UPLOAD YOUR PICTURE



2 - ENGINE

2.1 ENGINE

[a]	Is the engine as per the period specifications for this chassis?						
[b]							
[c]	Is the position of the	e engine as p	er the period specificat	ions?			
[d]							
[e]	Is the cylinder block	k cast using th	he period specification	material and	dimensions	;?	
[f]							
[9]	Is the cylinder head	d cast using th	ne period specification i	material and o	dimensions	?	
[h]							
[i]	Make:		Casting no	umber of the l	olock:		
[j]	Year of specification: Operating method:						
[k]	Number of cylinders: Configuration (straight, V, etc.):						
[1]	Bore:	original	mm	Stroke:	original	mm	
		actual	mm		actual	mm	
[m]	Engine capacity:	original	cm ³		actual	cm ³	
[n]	Number of intake p	orts:	Number	of plugs per o	ylinder:		
	Number of exhaust	ports:	Number o	of valves per o	ylinder:		
	Number of transpor	rtation port (in	n case of two stroke en	gines):			
	Number of rotors (in	n case of war	nkel/rotary engine):				
[0]	Valve sizes to perio	od specificatio	ns?				
[p]							
[q]	Are sensors fitted?						
[r]							



2.2 IGNITION

[a]	Is the system as per the period specifications?
[b]	
[c]	Type (magneto, breaker/coil, etc.):
[d]	If the ignition is electronic, specify the make and principle:
[e]	Are sensors fitted?
[f]	

2.3 FUEL FEED

[a]	Are the make, type and nu	mber of carburettors / injection	as per the period s	specifications?	
[b]					
[c]	Carburettor: Number	Make	Туре	ø of venturi	mm
[d]	Injection: Mak	se .	Туре		
[e]	If an air restrictor is fitted, of	diameter of the restrictor:	mm		
[f]	If supercharged, is the sup	ercharger as per the period sp	ecifications?		
[g]					
[h]	Supercharger:	Make	Туре	Number	
[i]	If an air cooler is fitted, is it	as per the period specification	ns?		
[i]					
[k]	Are sensors fitted?				
[1]					



2.4 FUEL SYSTEM

[a]	Is the fuel system as per the period specifications?
[b]	
[c]	Type of fuel feed (gravity, mechanical pump, electric pump, etc.):
[d]	Is a fuel cooler fitted
[e]	Is the fuel tank as per the period specification's location?
	Does it comply with Appendix K?
[f]	
[g]	Are sensors fitted?
[h]	

2.5 LUBRICATION

[a]	Is the system as per the period specifications?
[b]	
[c]	Type (wet sump, dry sump, etc.):
[d]	Is an oil cooler fitted?
[e]	
[f]	
[g]	Are sensors fitted?
[h]	



COLOUR PHOTOGRAPH OF THE ENGINE

Digital photograph of suitable resolution

16:9 - 1280x720px - 150dpi min.

Showing all the engine bay from the left side. Depending on the exhaust manifold(s) position, it must be visible in one and/or the two pictures.

UPLOAD YOUR PICTURE

COLOUR PHOTOGRAPH OF THE ENGINE

Digital photograph of suitable resolution

16:9 - 1280x720px - 150dpi min.

Showing all the engine bay from the right side. Depending on the exhaust manifold(s) position, it must be visible in one and/or the two pictures.

UPLOAD YOUR PICTURE



3 - TRANSMISSION

3.1 GEARBOX & CLUTCH

[a]	Is the gearbox as per the period specifications?			
[b]				
[c]	Make:		Туре	:
[d]	Number of forward gears:	re	everse gear	r:
[e]	Number of teeth (for homologate	ed cars only):		
	1st gear:	2nd gear:		3rd gear:
	4th gear:	5th gear:		6th gear:
	Constant:	alternatives listed in se	ection 9	
[f]	Clutch type:			
[g]	Actuation:			
[h]	Number of plates:			
[i]	Is an oil cooler fitted?			
[j]				
[k]	Are sensors fitted?			
[1]				

3.2 FINAL DRIVE

[a]	Driven wheels:
[b]	Drive method (shaft, chain, etc.):
[c]	Is the final drive ratio as per the period specifications?
[d]	Specify the number of teeth used:
[e]	Specify the other number of teeth available as period specifications:
[f]	Is the differential a limited slip or locked differential?
[g]	
[h]	Is an oil cooler fitted?
[i]	
[j]	Are sensors fitted?
[k]	



4 - BRAKES AND STEERING

4.1 BRAKES

[a]	Is the braking system as per the period specifications?							
[b]								
[c]	Actuation (cable	e, rod, hydraulic, etc.):	FR	RE		Н	andbrake	
[d]	Is the braking s	ystem assisted?						
[e]								
[f]	Make:	Front			Rear			
[g]	If drum brakes:	Drum diameter	Front	mm	Rear	mm	Other	mm
		Shoe width	Front	mm	Rear	mm	Other	mm
[h]	If disc brakes:	Disc diameter	Front	mm	Rear	mm		
		Max. disc thickness	Front	mm	Rear	mm		
		Ventilated disc:	Front		Rear			
	Callipers: Material at front			Number of pistons per front calliper:				
	M	laterial at rear		Numbe	er of pistons p	er rear c	alliper:	
[i]	Are sensors fitted?							
[j]								

4.2 STEERING

[a]	Is the steering as per the period specifications?
[b]	
[c]	Type (rack and pinion, worm and roller, etc.):
[d]	Is the steering assisted?
[e]	
[f]	Are sensors fitted?
[g]	



5 - WHEELS

5.1 WHEELS

[a]	Are the wheels as per the period specifications?					
[b]						
[c]	Are the	e wheels in multiple parts	3?			
[d]	Are the	e diameter and the width	of the wheels as per the	period s	specification?	
[e]						
[f]	Type a	ind material (wire, presse	ed steel, alu alloy, magnes Rear		oy, etc.):	
[g]	Diame	ters / widths of rims at th	e front (specify the units:	inches	or millimetres):	
	1.	Diameter:	Width:	2.	Diameter:	Width:
	3.	Diameter:	Width:	4.	Diameter:	Width:
[h]	Diame	ters / widths of rims at th	e rear (specify the units:	inches o	or millimetres):	
	1.	Diameter:	Width:	2.	Diameter:	Width:
	3.	Diameter:	Width:	4.	Diameter:	Width:
[i]	Are se	nsors fitted?				
[ن]						

6.1 BODY

[a]	Is the body to the original specification?
[b]	
[c]	
[d]	Is all the material of the body as per the period specifications?
[e]	
[f]	Type (single-seater, coupé, etc.):
[g]	Number of seats:
[h]	Number of doors:

6.2 AERODYNAMIC DEVICES

[a]	Are these devices as per the period specifications?
[b]	
[c]	Measurements see extension "AERODYNAMIC DEVICES (MEASUREMENTS page 20-22)



6.3 LIGHTING

[a]	Is the lighting as per the period specifications?				
[b]					
[c]	Is generator fitted?				
[d]	Type: dynamo alternator other, specify and justify				

7.1 DIMENSIONS

[a]	Wheelbase:	left	mm	right	mm	
[b]	Only for homolog	ated cars from	Period G2 onw	ards, body width at cen	tre line of axles:	
	Origi	inal front	mm	Current front	mm	
	Orig	inal rear	mm	Current rear	mm	
[c]	For all other case	s, track (track	measured betw	een the centres of the ty	/re treads):	
	Origi	inal front	mm	Current front	mm	
	Orig	inal rear	mm	Current rear	mm	
[d]	Minimum weight:	kį)			
[e]						

8 – DRAWINGS AND/OR PICTURES

If necessary, drawings and/or pictures of the aerodynamic devices, suspension, etc

UPLOAD
YOUR

DRAWING
AND/OR
PICTURE

UPLOAD
YOUR
YOUR
AND/OR
PRAWING
AND/OR
PICTURE

9 - ADDITIONAL PIECES OF INFORMATION

If necessary, list of alternatives (gearbox ratios, etc)



EXTENSION - PHOTOS

COLOUR PHOTOGRAPH OF THE CAR IN ITS PRESENT FORM

Digital photograph of suitable resolution

16:9 - 1280x720px - 150dpi min.

Front view of the the complete car

UPLOAD YOUR PICTURE

COLOUR PHOTOGRAPH OF THE CAR IN ITS PRESENT FORM

Digital photograph of suitable resolution

16:9 - 1280x720px - 150dpi min.

Rear view of the complete car

UPLOAD YOUR PICTURE



COLOUR PHOTOGRAPH OF THE CAR IN ITS PRESENT FORM

Digital photograph of suitable resolution

16:9 - 1280x720px - 150dpi min.

Lateral view of the complete car

UPLOAD YOUR PICTURE

COLOUR PHOTOGRAPH OF THE DASHBOARD

Digital photograph of suitable resolution

16:9 - 1280x720px - 150dpi min.

UPLOAD YOUR PICTURE



COLOUR PHOTOGRAPH OF THE COMPLETE BOOT

FOR CARS WITHOUT A BOOT AND/OR SINGLE OR TWO-SEATER RACING CARS, SHOW THE NON-ENGINED END WITH BODYWORK OFF

Digital photograph of suitable resolution 16:9 - 1280x720px - 150dpi min. UPLOAD YOUR PICTURE

COLOUR PHOTOGRAPH OF THE UNDER FLOOR

Digital photograph of suitable resolution

16:9 - 1280x720px - 150dpi min.

UPLOAD YOUR PICTURE



COLOUR PHOTOGRAPH OF THE GEAR BOX

Digital photograph of suitable resolution 16:9 - 1280x720px - 150dpi min.

UPLOAD YOUR PICTURE

COLOUR PHOTOGRAPH OF THE FINAL DRIVE

Digital photograph of suitable resolution

16:9 - 1280x720px - 150dpi min.

UPLOAD YOUR PICTURE



ECU & ELECTRONICS SYSTEM

ELECTRONIC CONTROL UNIT (ECU) CHANNELS AND SENSORS DIAGRAM

UPLOAD YOUR DOCUMENT

ECU LOCATION IMAGE

Digital photograph of suitable resolution 16:9 - 1280x720px - 150dpi min.

UPLOAD YOUR PICTURE


ECU CONNECTOR IMAGE (PIN HARNESS FACE) Digital photograph of suitable resolution 16:9 - 1280x720px - 150dpi min.

UPLOAD YOUR PICTURE



UPLOAD YOUR PICTURE 3

EXTENSION – AERODYNAMIC DEVICES (MEASUREMENTS)

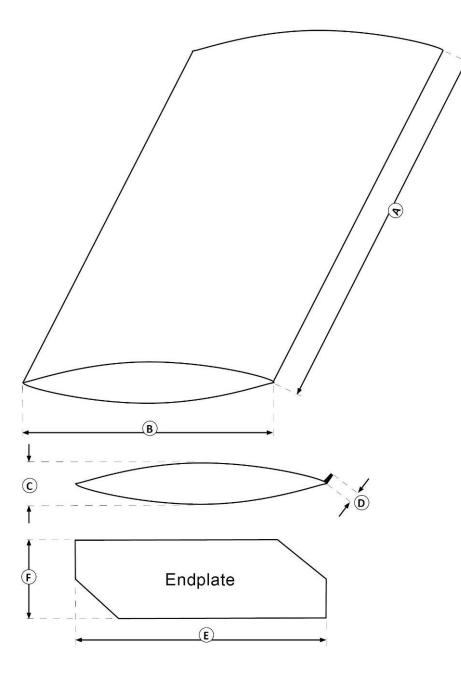


DIMENSIONS (TOLERANCE FOR ALL DIMENSIONS: +/-1%)

[A]	mm
[B]	mm
[C]	mm
[D]	mm
[E]	mm



NUMBER OF WINGS: DIMENSIONS (TOLERANCE FOR ALL DIMENSIONS: +/-1%)



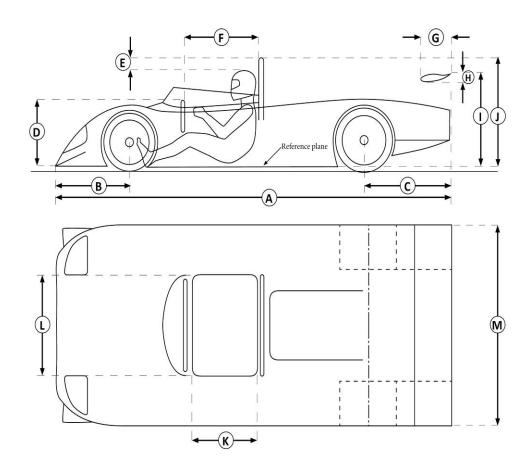
WING 1			
[A]	mm		
[B]	mm		
[C]	mm		
[D]	mm		
[E]	mm		
[F]	mm		

WING	6 2	WINC	3 3	WING	G 4
[A]	mm	[A]	mm	[A]	mm
[B]	mm	[B]	mm	[B]	mm
[C]	mm	[C]	mm	[C]	mm
[D]	mm	[D]	mm	[D]	mm
[E]	mm	[E]	mm	[E]	mm
[F]	mm	[F]	mm	[F]	mm



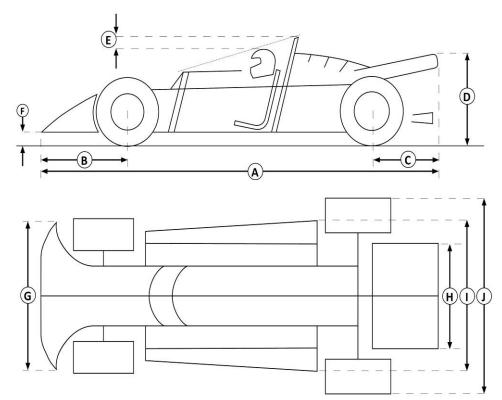
DIMENSIONS (TOLERANCE FOR ALL DIMENSIONS: +/-1%)

[A]	mm
[B]	mm
[C]	mm
[D]	mm
[E]	50 mm min.
[F]	mm
[G]	mm
[H]	mm
[1]	mm
[J]	mm
[K]	mm
[L]	mm
[M]	mm



DIMENSIONS (TOLERANCE FOR ALL DIMENSIONS: +/-1%)

[A]	mm
[B]	mm
[C]	mm
[D]	mm max.
[E]	50 mm min.
[F]	mm
[G]	mm
[H]	mm
[1]	mm
[J]	mm





EXTENSION - ROLL OVER PROTECTION SYSTEM - PART 1

1.1 ROLL OVER PROTECTION SYSTEM

[a] System in accordance with:

1.2 FIA HOMOLOGATED SYSTEM

[a] If on FIA homologation form:

Homologation number of the form:

Number of the homologation extension:

N.B.: A copy of the extension must be attached to the HTP.

1.3 ASN CERTIFIED SYSTEM

[a] If certified by an ASN:Certificate / Test report number:

N.B.: A copy of the certificate must be attached to the HTP.

1.4 APPENDIX K SYSTEM (SELF MADE)

[a]		Main/Lateral bar	Front bar	Diagonals	Other struts	Cross braces
Outer diameter (mm)						
Wall thickness (mm)						
[b]	Material specification:					
[c]	Drawing numbers according to App. K - App. VI (including the basic drawings and drawings of all options used):					

*WHEN NO DIMENSION IS APPLICABLE, PLEASE FILL N/A FOR THOSE SPECIFIC FIELDS

1.5 PERIOD SPECIFICATION SYSTEM

[a]		Main/Lateral bar	Front bar	Diagonals	Other struts	Cross braces
Outer diameter (mm)						
Wall thickness (mm)						
[b]	Material specification:					
[c]	Drawing numbers according to App. K - App. VI (including the basic drawings and drawings of all options used):					
[d]	Number of mounting points to bodyshell / chassis:					

*WHEN NO DIMENSION IS APPLICABLE, PLEASE FILL N/A FOR THOSE SPECIFIC FIELDS

1.6 FURTHER INFORMATION, IF NECESSARY:



TECHNICAL REGULATIONS

- The car must comply with the technical regulations for Group:

of Appendix:

- Or, the car must comply with the following technical regulations:

(from

).

The regulations of current Appendix K have priority.

APPLICANT'S DECLARATION

I AS OWNER OR PERSON WHO HAS BEEN DULY AUTHORISED BY THE OWNER TO SUBMIT THE APPLICATION FOR THE HTP, CERTIFY (I) THAT THE INFORMATION GIVEN IS CORRECT, AND (II) THAT THE AUTHORISING ASN WILL BE IMMEDIATELY NOTIFIED SHOULD ANY CHANGES BE MADE TO THE CAR AFTER THE PRESENT HTP HAS BEEN ISSUED. I FURTHERMORE ACKNOWLEDGE, THAT SHOULD THE CAR NOT CONFORM TO THE SPECIFICATIONS SET FORTH HEREIN AT ANY TIME AFTER ISSUANCE OF THE PRESENT HTP, THIS HTP MAY BE IMMEDIATELY CANCELLED. I ALSO UNDERTAKE THAT ANY ENTRY FORM FOR AN FIA INTERNATIONAL EVENT WILL BE FILLED IN ACCORDING TO THE INFORMATION GIVEN ON THE PRESENT FORM.

Name of the Applicant:	
Name of the car owner (if different than the Applicant):	
Full address:	
Licence number (if applicable):	
Date:	Signature :

CAUTION: This document is intended solely to verify that, at the date of the inspection, the car appears to be eligible to compete in FIA-sanctioned events for Historic Vehicles (as defined in the International Sporting Code). It makes no representation as to the authenticity or history of the car. The ASN has not inspected the car for any purpose other than that specified above, and neither the ASN nor the FIA shall be held liable, in any way for the accuracy or fitness for a particular purpose (other than the purpose set forth above), of any information contained in this form. Such information has been supplied by the applicant on behalf of the owner of the car, who remains solely responsible for its accuracy.

CHANGE IN OWNERSHIP

Name of the new car owner:
Full address:
Licence number (if applicable):
Name of the new car owner:
Full address:
Licence number (if applicable):
Name of the new car owner:
Full address:
Licence number (if applicable):



ELIGIBILITY CHECKS

If the car that is presented for an event is not in conformity with its HTP, refer to article 4.3 of Appendix K.

THIS TABLE, TO BE FILLED IN ONLY BY FIA EVENT OFFICIALS AND ONLY WHEN NECESSARY, SERVES TO RECORD ANY COMMENTS MADE SUBSEQUENT TO SCRUTINEERING AT FIA INTERNATIONAL EVENTS.

Date	Venue	Comments	Name and status of the official



LOG BOOK

THIS TABLE IS NOT COMPULSORY BUT MAY BE FILLED IN BY SCRUTINEERS (NOT FIA OFFICIALS ONLY)

Date	Venue	Comments (e.g. heavy damage after crash or safety errors)	Signature of the official



ONLY FOR SINGLE SEATER CARS, TWO-SEATER RACING CARS AND ANY OTHER CARS EQUIPPED WITH A ROLL OVER PROTECTION SYSTEM (ROPS) WHICH IS NOT HOMOLOGATED OR WHICH IS NOT CERTIFIED BY AN ASN

TICK THE BOX (ONLY ONE) THAT APPLIES:

I certify that the ROPS is as per period specification [Section 1.5 of page 23]

I certify that the ROPS is as per Appendix K / self made system in compliance with Article 8.1.2 of Appendix VI to Appendix K [Section 1.4 of page 23]

Or

I certify that the ROPS is as per Appendix K / self made system in compliance with Article 8.1.1 of Appendix VI to Appendix K and that I have the relevant certificate substantiating the ROPS strength [Section 1.4 of page 23]

	Main/Lateral bar	Front bar	Diagonals	Other struts	Cross braces
Wall thickness (mm)					
Material specifications					

Applicant First Name:		
Applicant Last Name:		

Date: Name & Signature: